NEVER. STOP. EXPLORING.

# SURVEYOR FORESTRIVER



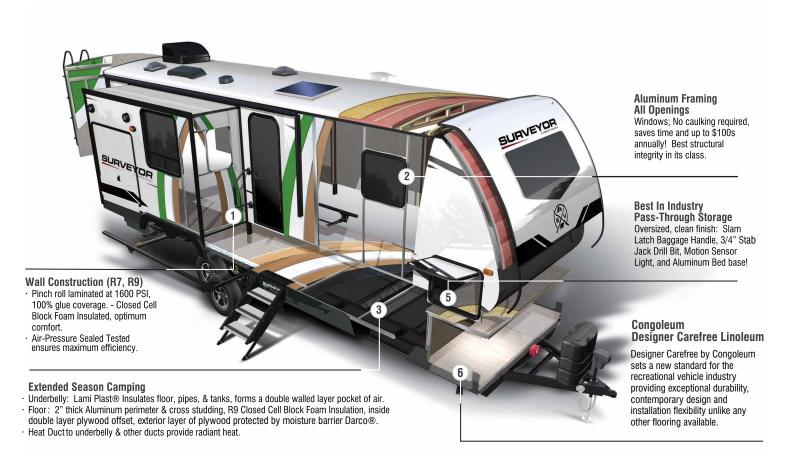
GRAND LEGENDX



# **SURVEYOR**

## FIELD TESTED SINCE 2001

"DO YEARS IN BUSINESS AND EXPERIENCE BUILDING RV'S AT THE SAME FACTORY MATTER WHEN CHOOSING WHICH TRAVEL TRAILER TO PURCHASE ... WE THINK IT SHOULD!"





## **Azdel Onboard**

Composite Panels, Patented Blend of Polypropylene and Fiberglass, replaces "wood" backing. Surveyor uses on Sides, Rear, Slide Room, and Front Walls(N/A Front of Grands, Fiberglass Cap)

- Protects against delamination repels water; no rot, mold, or warnage
- (iii) Unaffected by humidity or temperature changes
- 2x insulation value Blankets like a "Radiant Foil"
- 1/2 the weight of wood keeps fuel costs down
- Conger life and better resale value
- 디) Quieter RV absorbs sound waves

PVC Membrane - Fully Walkable Roof 16" On-Center trusses featuring 3/8" R14 Residential Blanket Insulation, finished with Best in Class PVC Roof Membrane

- 1.No treatments required Ever! Save time every 6-12 months & up \$100s annually
- 2.15 Year Warranty, 100% coverage.3.2x the puncture strength & 20% more tear resistance
- 4. Will not chalk, streak, or spot.
- Extraordinary reflectivity keeping vour trailer cooler





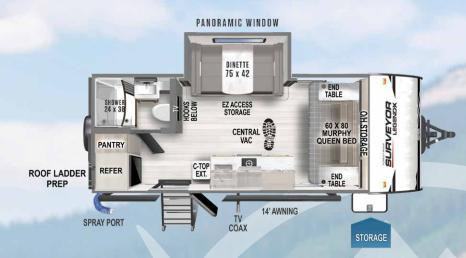
Scan QR or visit forestriverinc.com/Surveyor

# SURVEYOR X

Legend X was designed to bring you legendary value and versatility, in an exciting new package that won't break the bank.

This series starts with floor plans under 4,000 pounds, and is loaded with all the high-end features

and superior construction you'll find throughout our entire family of travel trailers.



17RBLX

3,884

380

896

\*Length Coupler to Bumper \*\*Height Top Of A/C

23'1"

HEIGHT\*\*

10'9"

CAPACITY (GAL)

**30 30 30** 

## **TOP FEATURES**



Forced Air Heated &
MORryde Step Above Enclosed Underbelly
Entry Step



Azdel Composite



Tire Pressure Monitoring System



**Upgraded Shower** 

Enclosure

Central Vacuum System



60x80 Residential Queen Bed



80 Watt Go Power Solar Panel & Controller



Walk-On Roof with PVC Membrane



10 CU FT 12V Refrigerator (WC - Opt. 8 Cu. Ft. G/E)







## SURVEYOR

# SUB-4,000 LB.

Our Sub-4 series starts at under 4,000 lbs dry.

Lightweight, compact, and designed to take you beyond the path, so you can leave the trail.



\*Length Coupler to Bumper \*\*Height Top Of A/C









# **TOP FEATURES**



MORryde Step Above Entry Step



Forced Air Heated & Enclosed Underbelly



Azdel Composite Wall Panels



60x80 Residential



Tire Pressure Monitoring System



15,000 BTU A/C



10 CU FT 12V Refrigerator (WC - Opt. 8 Cu. Ft. G/E)



Convection Microwave



Upgraded Shower Enclosure




Outside Kitchen



Central Vacuum System



80 Watt Go Power Solar Panel & Controller




Walk-On Roof with PVC Membran

## SURVEYOR

## LEGEND

Our Legend series delivers a full line of innovative, half-ton towable floorplans that are designed without compromise, so that you can keep exploring and still have the comforts of home.



**303BHLE** 

7743

LENGTH\*

37' 11"

1917

860

HEIGHT\*\*

11' 3"

CAPACITY (GAL)

60

60

202RBLE













# **TOP FEATURES**



MORryde Step Above Entry Step



Forced Air Heated & Enclosed Underbelly



Azdel Composite Wall Panels



60x80 Residential Queen Bed



Front Passthrough Storage with Motion Lights



Tire Pressure Monitoring System



15,000 BTU A/C



10 CU FT 12V Refrigerator (WC - Opt. 8 Cu. Ft. G/E)



Upgraded Shower Enclosure



Outside Kitchen



Central Vacuum System



80 Watt Go Power Solar Panel & Controller



Walk-On Roof with PVC Membrane

# GRAND SURVEYOR

The Grand Surveyor series delivers a turn-key, 5-Star Resort feel to your outdoor adventure. With even more standard features, and a head-turning lineup of half-ton towable floorplans, we'll have you living Grand while others try to Glamp.









\*Length Coupler to Bumper \*\*Height Top Of A/C

# **TOP FEATURES**



MORryde Step Above Entry Step



Forced Air Heated & Enclosed Underbelly



10 CU FT 12V Refrigerator (WC - Opt. 8 Cu. Ft. G/E)



Azdel Composite Wall Panels



Front Passthrough Storage with Motion Lights



ssthrough Premium Window ge with Treatments



n Window Walk-On Roof ments with PVC Membrane



Tire Pressure Monitoring System



Upgraded Shower Enclosure



60x80 Residential Queen Bed



15,000 BTU A/C



Central Vacuum System



**Electric Fireplace** 



Outside Kitchen



80 Watt Go Power Solar Panel & Controller



Fold-Down Cargo Rack











# **WEST COAST**



At Surveyor, Customer Satisfaction is #1. We provide a couple standard features specifically requested by RV customers and dealers from Colorado westward.

We're glad we listened!

"Great trailer, zero complaints. It has literally been all over the country with more than 50K miles on it. We full-time and work from the road and it's been to tons of wonderful places!

Surveyor Owner - Roger Crawford



## **STANDARDS & OPTIONS**



Please visit Surveyor's website for a full list of Standards & Options

## **SURVEYOR EXTRAS!**



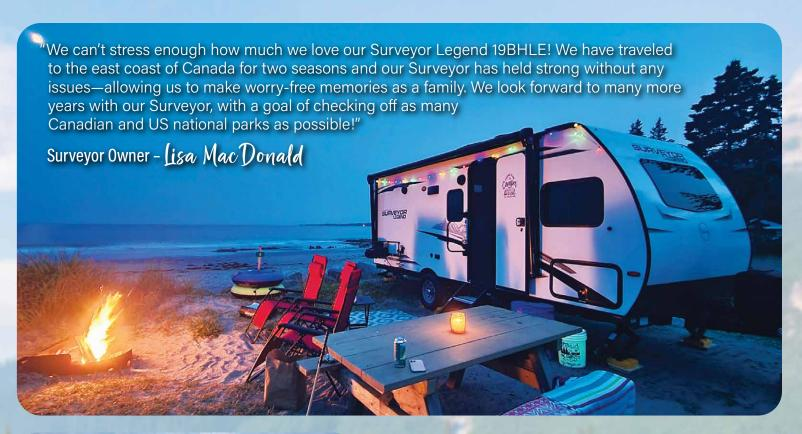








STANDARD TIRE PRESSURE MONITORING SYSTEM





"My family and I love the Surveyor brand and everything it stands for. We fell in love with the 296QBLE because of the separate bunk house—so the kids have their own space on rainy days. The light decor helps it feel huge and the sliding doors make it easy to get from room to room."

Surveyor Owner - Tommy Momenee



# "ABOVE THE BAR" IN CUSTOMER SERVICE

Forest River 12 Months Bumper-To-Bumper 24/7 Roadside Assistance Saferide Motor Club (1st year)

> **AXLES** (6 YEARS)

**EXTERIOR GRAPHICS** 

(5 YEARS)

**LAMILUX® FIBERGLASS** (2 YEARS)

**LINOLEUM** (1 YEAR FULL. 3 YEAR COLD CRACKING)

**PVC ROOF** (15 YEARS)

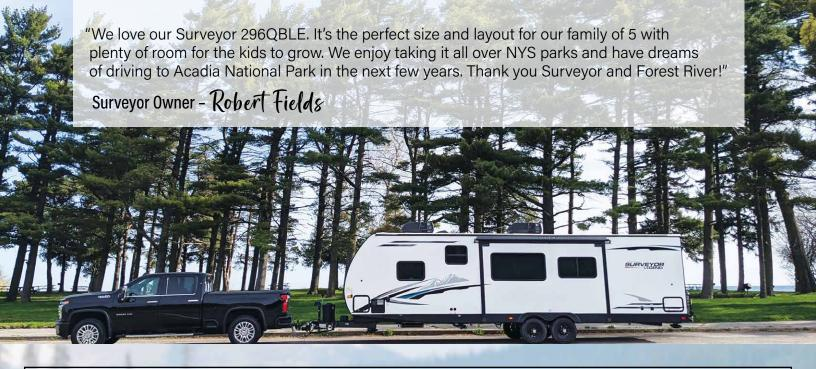
**SOLAR PANEL** 

(25 YEARS)

**TIRES** (12 MONTH

"NO EXCUSES", 2 YEAR ROADSIDE ASSISTANCE, 5 YEAR DEFECTS)

TST: TIRE MONITORING SYSTEM





#### PRE-DELIVERY INSPECTION FACILITY

20,000 square feet of quality assurance. The bare essentials for a premium product. This state-of-the-art facility gives immediate daily feedback to production for quality assurance in every unit built.

#### **CUSTOMER SATISFACTION**



www.Forest River Buy Local.com

Download our Forest River mobile app or visit our dynamic online manual to enhance your ownership experience. These interactive options provide incredible ease and insight into use, maintenance and enjoyment of your Forest River product.

Ranging from "How-To" videos, pictures and illustrations of various components, systems and features, to fully searchable content and downloadable PDFs for individual component owner's manuals, answers are always just a click away. View the online manual at www.forestriverinc.com/OnlineManual or download our FREE app from the App Store or Google Play!





GVWR (Gross Vehicle Weight Rating) - is the maximum permissible weight of the unit when fully loaded. It includes all weights, inclusive of all fluids, cargo, optional equipment and accessories. For safety and product performance do NOT exceed the GVWR.

GAWR (Gross Axle Weight Rating) - is the maximum permissible weight, including cargo, fluids, optional equipment and accessories that can be safely supported by a combination of all axles.

UVW (Unloaded Vehicle Weight)\* - is the typical weight of the unit as manufactured at the factory. It includes all weight at the unit's axle(s) and tongue or pin and LP Gas. The UVW does not include cargo, fresh potable water, additional optional equipment or dealer installed accessories.

CCC (Cargo Carrying Capacity)\*\* - is the amount of weight available for fresh potable water, cargo, additional optional equipment and accessories. CCC is equal to GVWR minus UVW. Available CCC should accommodate fresh potable water (8.3 lbs per gallon). Before filling the fresh water tank, empty black and gray tanks for more cargo capacity.

\*Estimated Average based on standard build optional equipment. \*\* Estimated average based on standard build optional equipment. Values estimated at time of printing.

Each Forest River RV is weighed at the manufacturing facility prior to shipping. A label identifying the unloaded vehicle weight of the actual unit and the cargo carrying capacity is applied to every Forest River RV prior to leaving our facilities. The load capacity of your unit is designated by weight, not by volume, so you cannot necessarily use all available space when loading your unit.

All information contained in this brochure is believed to be accurate at the time of publication. However, during the model year, it may be necessary to make revisions and Forest River, Inc., reserves the right to make all such changes without notice, including prices, colors, materials, equipment and specifications as well as the addition of new models and the discontinuance of models shown in this brochure. Therefore, please consult with your Forest River, Inc., dealer and confirm the existence of any materials, design or specifications that are material to your purchase decision. ©2021 Wildcat, a division of Forest River Inc., a Berkshire Hathaway company.



### Learn More

Scan this barcode using a QR Reader on your smart phone to learn more about Forest River.







#### 24/7 EMERGENCY ROADSIDE ASSISTANCE WITH VEHICLE PURCHASE

TOWING
JUMP-STARTS
TIRE CHANGES
FLUID DELIVERY
LOCKOUT
SERVICE

WINCH-OUT MOBILE MECHANIC TECHNICAL SUPPORT DEALER LOCATOR SERVICES



\*VALID FOR 1 YEAR FROM DATE OF PURCHASE

