

SUNSEEKER

EVERY ROAD'S AN ADVENTURE

SUNSEEKER





2550DSLE shown with Slate decor.

SURSEEKER BY FOREST RIVER

Tasteful design, combined with a unique combination of style, value and preferred amenities make travel in the Sunseeker comfortable and loads of fun. Sunseeker's unique split level design provides maximum headroom in the living area, while still offering pass-through storage on every floorplan. Plus, all Sunseekers are "Certified Green" by TRA Certification.

LE TOP FEATURES

- Crowned, laminated fiberglass roof
- One-piece seamless fiberglass cap
- Two cab-over windows (Bunk area)
- Slide out awning toppers
- Heated enclosed tanks (N/A 2250SLE, 2550DSLE)
- Enclosed dump station (N/A 2250SLE, 2550DSLE)
- 40" 12V LED TV
- Integrated entry step
- Large storage drawers in dinette
- Black-out roller shades
- 2" Thick gel coat sidewalls with lightweight composite waterproof material
- Upgraded appliances with 1.3 cu. ft. convection microwave
- Overhead bunk ladder
- Back-up camera/side view cameras with monitor
- Maxx Air multi-speed power fan with cover (Kitchen)
- High pressure oxygen infused shower head
- Optional solar powered 12V charging system
- Wifi Prep
- In-dash Apple CarPlay/Android Play radio





LE PREMIER PACKAGE

Every LE model includes this package.

- Back-up camera/side view cameras with rear view mirror monitor
- Fiberglass front cap
- In-dash premium sound system with Bluetooth
 Undermount 1.3 cu. ft. stainless steel
- convection microwave
- 10.7 Cu. ft. 12V refrigerator
- Winegard Air 360+ antenna with Gateway 4G WiFi prep
- Slideroom toppers
- •15,000 BTU ceiling ducted, ultra quiet roof air with heat pump



	писп
	Leng
	Exter
	Exter
	Interi
ALLAN AND	Interi
	Fresh
	LP Ca
	Awni
	Wate
	Extor

2550DSLE shown with Platinum decor.

	2150515	2250SLE	2350SI E	2550DSI E	2850SI E	2050
EXPERIE	NCE MO	RE				
3250DSLE kid's zone v entertainment center,						

FORD/CHEVY	2150SLE	2250SLE	2350SLE	2550DSLE	2850SLE	2950LE	3250DSLE
Wheelbase	158"/159"	158"/159"	158"/159"	190"	220"	220"	220"
GVWR	12500/12300	12500/12300	12500/12300	14,500	14,500	14,500	14,500
GAWRR	8500/9600	8500/9600	8500/9600	9600	9600	9600	9600
GAWRF	5000/4600	5000/4600	5000/4600	5000	5000	5000	5000
UVW	10280/10500	9769/10590	10050/10130	11443	11742	11440	12580
GCWR	18000/20000	18000/20000	18000/20000	22000	22000	22000	22000
CCC	2327/3748	2695/3610	2656/4070	3057	2758	3060	1920
Fuel Capacity (Gal)	55/57	55/57	55/57	55	55	55	55
Hitch Rating/Tongue Weight	5000/500 5000/500	5000/500 5000/500	5000/500 5000/500	7500/750	7500/750	7500/750	7500/750
Length-Bumper to Bumper	24'6"/25'	23'10"/24'4"	24'6"/25'	29'4"	31'5"	29'11"	32'3"
Exterior Height with A/C	11'3"	11'3"	11'3"	11'4"	11'3"	11'3"	11'3"
Exterior Width	101"	101"	101"	101"	101"	101"	101"
nterior Width	95.5"	95.5"	95.5"	95.5"	95.5"	95.5"	95.5"
nterior Height Front/Rear	84"/77"	84"/77"	84"/77"	84"	84"/77"	84"/77"	84"/77"
Fresh/Grey/Black Water (Gal)	44/39/39	35/32/27	44/39/39	44/33/32	44/39/39	44/39/39	44/39/39
P Capacity (Lbs.)	41	41	41	41	41	41	41
Awning Length	15'6"	14'	15'6"	12'6"	15'6"	18'	11'
Water Heater (Gal)	6	6	6	6	6	6	6
Exterior Storage (Cu. Ft.)	61	32	61	45.9	102	66	80



(Available on Ford E350/Chevy 3500)



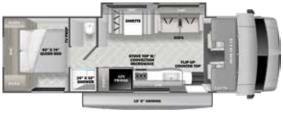
2250SLE (Available on Ford E350/Chevy 3500)



2350LE (Available on Ford E350/Chevy 3500)



(Available on Ford E450)



2850SLE (Available on Ford E450)



2950LE (Available on Ford E450)



3250DSLE (Available on Ford E450)





3010DS shown with Slate decor.

CLASSIC TOP FEATURES

- 7' Ceiling height
- Crowned, laminated fiberglass roof
- Trekker cap option with built-in entertainment center and storage IPO overhead bunk
- 2" Thick gel coat sidewalls with lightweight composite waterproof material
- EZ Ryde premium suspension system includes Bilstein shocks, Firestone Ride-Rite[™] air springs and Hellwig sway bar
- Heated enclosed tanks
- Water filtration system
- Electric awning with LED lights
- Integrated entry step
- Valve extensions for rear tires
- 7,500 Lb. tow rating (Ford only)

- Two cab-over windows (Bunk area)
- Upgraded appliances with 1.3 cu. ft. convection microwave
- 10.7 Cu. Ft. 12V refrigerator
- 40" 12V LED TV (32" on 3010DS)
- Backup camera/side view cameras with 3-way monitor
- Slide out awning toppers
 Premium in-dash CarPlay/ Android Play stereo
- Maxx Air multi-speed power fan with cover
- Solar prep
- Optional solar powered 12V charging system (Additional panels can be easily added)
- Optional 12V theater seating

Classic shown with seamless front cap for enhanced aerodynamics and two large overhead bunk windows for pass-through ventilation.



CLASSIC PREMIUM CAMPING PACKAGE

Every Classic model includes this package.

- EZ Ryde premium Suspension System (N/A Chevy)
- Undermount stainless steel 1.3 cu. ft. convection microwave
- 10.7 Cu. ft. 12V refrigerator
- Heated remote exterior mirrors
- Backup camera/side view cameras with 3-way monitor
- 12V bedroom TV
- In-dash Apple CarPlay/ Android Play radio

- Winegard Air 360+ antenna with Gateway 4G WiFi capability
- Slide room toppers
- Ultra leather driver/ passenger seating
- Fiberglass running boards
- LP Quick connect
- 15,000 BTU ceiling ducted, ultra quiet roof air with heat pump



2440DS the optional Trekker cap includes a storage-friendly entertainment center.





3010DS spacious rear bath with glass shower door and easy-access towel bars.

All Classic floorplans are available with the B+ Trekker cap option that eliminates the overhead bunk for improved performance.



SUSPENSION SYSTEM

Hellwig RV Sway Bar Advantages

- Increase driving stability at highway speeds and reduce the effects of crosswind
- Improve traction and cornering abilities for safer driving
- No more white knuckle driving
 Most effective handling upgrad
- Most effective handling upgrade available for RVs
- Lifetime warranty

Firestone Ride-Rite Advantages

• Adjustable air springs provide an improved ride, and a better way to balance loads Our upgraded suspension system enhances comfort and performance for a more enjoyable drive. The system includes: Bilstein® Shocks, Hellwig RV Sway Bars and Firestone Ride-Rite Air Springs Available on Classic models, built on Ford E-450. (N/A on Chevy)



Bilstein[®] Shock Advantages

- Monotube gas pressure shock absorbers virtually eliminate excessive sway and bounce
- Tested and tuned for your specific motorhome, for a safe and enjoyable ride
- Improved handling and consistent performance
- 228% Larger piston creates greater sensitivity and tighter vehicle control
- Lifetime warranty

5

NAL OUTS 12Y TV



24 X 34

3010DS shown with

2440DS

(Available on Ford E450)

2500TS



12Y TY

2860DS Shown with outside kitchen, including an electric induction cooktop.



...

Optional 12V power theater seating with adjustable foot rests. (Classic, MBS)

GVWR (Gross Vehicle Weight Rating) - is the maximum permissible weight of the unit when fully loaded. It includes all weights, inclusive of all fluids, occupants, cargo, optional equipment and accessories. For safety and product performance do NOT exceed the GVWR.

3050S

GCWR (Gross Combined Weight Rating) - Is the maximum permissible loaded weight of your motor home and any towed trailer or towed vehicle. Actual GCWR of this vehicle may be limited by the sum of the GVWR and the installed hitch receiver maximum capacity rating; see hitch rating label for detail.

GAWR (Gross Axle Weight Rating) - is the maximum permissible weight, including cargo, fluids, optional equipment and accessories that can be safely supported by each axle. UVW (Unloaded Vehicle Weight)* is the typical weight of the unit as manufactured at the factory. It includes all weight at the unit's axle(s), including full fuel, all fluids and LP Gas. The UVW does not include cargo, fresh potable water, additional optional equipment or dealer installed accessories.

*Estimated Average based on standard build optional equipment.

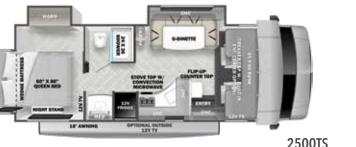
34 X 34

18' ANT

CCC (Cargo Carrying Capacity)** - is the amount of weight available for fresh potable water, cargo, passengers, additional optional equipment and accessories. CCC is equal to GVWR minus UVW. Available CCC should accommodate fresh potable water (8.3 lbs per gallon). Before filling the fresh water tank, empty the black and gray tanks to provide for more cargo capacity. **Estimated average based on standard build optional equipment.

(Available on Ford E450)

Each Forest River RV is weighed at the manufacturing facility prior to shipping. A label identifying the unloaded vehicle weight of the actual unit and the cargo carrying capacity is applied to every Forest River RV prior to leaving our facilities. The load capacity of your unit is designated by weight, not by volume, so you cannot necessarily use all available space when loading your unit. Actual towing capacity is dependent upon your particular loading and towing circumstances, which includes the GVWR, GAWR and GCWR as well as adequate trailer brakes. Please refer to the Operator's Manual of your vehicle for further towing information.



(Available on Ford E450)



SUNSEEKER Slate decor.

PAINT OPTIONS

STANDARD Exterior graphics **CARBON** Full body paint **CANYON RED** Full body paint SUPPERENER . FORD CLASSIC 2440DS 2500TS 2860DS 3010DS 3050S Wheelbase 182″ 182″ 202″ 220" 220" GVWR 14500 14500 14500 14500 14500 GAW/RR 0600 0600 0600 0600 0600


GAWRR	9600	9600	9600	9600	9600
GAWRF	5000	5000	5000	5000	5000
UVW	11690	11873	12500	12780	12910
GCWR	22000	22000	22000	22000	22000
CCC	2810	2627	2000	1720	1590
Fuel Capacity (Gal.)	55	55	55	55	55
Hitch Rating/Tongue Weight	7500/750	7500/750	7500/750	7500/750	7500/750
Length - Bumper To Bumper	27'-1"	27'-1"	30'-9"	32'-3"	31'-11"
Exterior Height With A/C	11'-3"	11'-3"	11'-3"	11'-3"	11'-3"
Exterior Width	101"	101"	101″	101″	101″
Interior Width	95.5″	95.5″	95.5″	95.5″	95.5″
Interior Height Front/Rear	84"/77"	84"/77"	84"/77"	84"/77"	84"/77"
Fresh/Grey/Black Water (Gal.)	44/39/39	44/39/39	44/39/39	44/39/39	44/39/39
L.P. Capacity (Lbs.)	41	41	41	41	41
Awning Length	18'	18'	16'	15' - 6"	18′
Water Heater (Gal.)	6	6	6	6	6
Exterior Storage (Cu. Ft.)	50	50	62.5	101.7	81.8
	•	-	-	•	-

DECOR

PLATINUM



SLATE



CABINETRY



Check us out at: www.forestriverinc.com/sunseeker

ALL NEW FROM FORD



- Ford 7.3LV8 premium engine
- 6-Speed Ford TorgShift® automatic transmission
- 325 HP with 468 lb.-ft. of torque

ENHANCE YOUR COOL OPTIONAL DUAL AIR CONDITIONING SYSTEM INCLUDES TWO HIGH EFFICIENCY 13.5 BTU A/Cs WITH HEAT PUMP

• Power shedding system allows smooth operation on a 30 AMP service



OPTIONAL ROOF-MOUNT SOLAR CHARGING SYSTEM UPGRADE AVAILABLE



WHY ADD SOLAR? **POWERFUL SOLAR** CHARGING KIT

 Freedom to explore off-grid locations

 High-efficiency monocrystalline Extends battery life by 50% solar panel

• Easily expandable Includes additional

- 12V house battery
- Dual charger (charges both house and chassis

batteries) **DIGITAL SOLAR CONTROLLER**

• Produces more Alternative to generators charging power • Displays solar

charge and



SAVINGS

ZERO FUEL

No generator required to run

OUIET

RENEWABLE and safe power source



Large panoramic windows with black-out shades for plenty of fresh air and natural light.



12V 4-Port USB charging station (Living room/bedroom, N/A LE)



Cordless charging plate



10.7 Cu.Ft. 12V Refrigerator



LED lights generate almost no heat compared to incandescent lights and use substantially less power.



Winterizing tube provides easy access for quick maintenance includes bypass valve. (N/A 2250SLE, 2550DSLE)



Sunseeker is equipped with a residential mattress for a good night's sleep.



Outside speakers

This compact unit filters water for the entire coach, eliminating unwanted contaminants and odors, ensuring safe drinking water for you and your family. (N/A LE)



7,500 Lb. Tow capacity

(Ford E450)



Sunseeker is appointed with rich residential style cabinetry with soft touch self-closing drawers.



Winegard Air 360+ amplified omni antenna with Gateway 4G WiFi capability can be used while in motion or parked.



Two batteries in a single housing for easy access. (One battery in LE and Transit)



High pressure, oxygen infused shower head conserves water, energy and tank life.



Optional 12V power theater seating with adjustable foot rests (Classic, MBS).





Durable, easy to clean (R-18) crowned fiberglass roof sheds water and doesn't cause black streaks like a rubber roof.



Sunseeker's entry step is integrated into the sidewall. No more slippery, or damaged power steps. (N/A MBS)



Built-in step well lock box adds security. (N/A Transit)

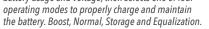


Maxx Air multi-speed power fan recirculates air throughout the entire coach.

Progressive Dynamics patented 4-stage Charge Wizard® converter system has been shown to increase battery life by 2 to 3 times



or more. It constantly monitors battery usage and voltage, then selects one of four





Heated/enclosed holding tanks use warm air from the furnace to protect tanks and valves. (N/A 2250SLE, 2550DSLE, MBS and Transit)



Comfortable sofa with a drink tray converts to a convenient sleeping area.



The 9" touch screen in-dash stereo system pairs up with your smart phone for access to Apple CarPlay/Android Play GPS and other applications. (N/A on LE, MBS and Transit)



This holding tank vent cap eliminates odors and gases from the holding tanks and exhausts them out the roof, without the use of costly chemicals.

INTERACTIVE MOBILE MANUALS

Download our mobile app or visit our dynamic online manual to enhance your ownership experience. These interactive options provide incredible ease and insight into use, maintenance and enjoyment of your Sunseeker product. Ranging from "How-To" videos, pictures and illustrations of various components, systems and features, to fully searchable content and downloadable PDFs for

individual component owner's manuals, answers are always just a click away. View the online manual at www.forestriverinc.com/ownersmanuals, or download our FREE app from the App Store or GooglePlay!



15,000 BTU ceiling ducted, ultra quiet roof air conditioner with heat pump



Extend and retract the power awning with LED lights at just the push of a button. Both arms are adjustable to get just the right angle.



Optional exterior entertainment center (NA LE and Transit)





CONSTRUCTION

DARE TO COMPARE

Multi-Layered Laminated **Roof System**

- 1. Crowned Fiberglass Roof
- **2.** Lauan Decking
- 3. Block Foam Insulation

Vacuum-Bond Laminated Sidewalls

- 7. Decorative Interior Wall Board
- 8. Tubular Aluminum Framing
- **9.** EGS Metal Backers
- **10.** Block Foam Insulation
- **11.** Opening Framed In Aluminum
- 12. Lightweight Composite Waterproof Material

5.

6.

13. Gelcoat Fiberglass Exterior

Vacuum-Bond Laminated Floor System

- **14.** Fiberglass Bottom Board
- **15.** Block Foam Insulation
- **16.** Seamless Floor Decking
- 17. Resilient Cold-crack Resistant **Floors** Throughout

Tubular Aluminum Framing

Interior Ceiling Material

- - **18.** Aluminum Framing



Strong, SuperLite Walls All Sunseeker models use SuperLite composite instead of a wood substrate on the sidewalls. It is lightweight, formaldehyde free and is not affected by moisture.



SUNSEEKER 2" Wall with Block Foam and SuperLite (R-10) (Ford & Chevy only)





MERCEDES-BENZ' SERIES

The quality you've come to expect, paired with a fuel efficient diesel platform.

MBS TOP FEATURES

- Trekker cap option with built-in entertainment center and storage IPO overhead bunk
- Swivel driver and passenger seats
- 10.7 Cu. ft. 12V refrigerator
- Upgraded appliances with 1.3 cu. ft. convection microwave
- Adjustable, electric awning with LED light strip
- Crowned, laminated fiberglass roof
- Backup camera/side view cameras with 3-way monitor
- Water filtration system
- TruTank accurate tank level monitoring system
- Programmable automatic generator start
- Gel coat sidewalls with "Superlight" composite
- Standard rear stabilizer jacks
- Slide out awning toppers
- Optional 3.2KW diesel generator
- Optional solar powered 12V charging system
- Optional 4-Point hydraulic auto-leveling system



2400T shown with standard power heated leather swivel seats and booster cushions.

40" X 75"

AT N IL

MERCEDES DIESEL Mercedes Diesel Technology on all MBS floorplans.







2400T Murphy bed shown here with Platinum decor.





MBS PREMIUM CAMPING PACKAGE

Every MBS model includes this package.

- Undermount 1.3 cu. ft. stainless steel convection microwave
- 10.7 Cu. ft. 12V refrigerator
- Backup camera/side view cameras with 3-way monitor
- Winegard Air 360+ antenna with Gateway 4G WiFi capability
- 12V bedroom TV
- Slide room toppers
- Rear stabilizer jacks
- Leather driver/passenger swivel seating with boosters
- Solid surface kitchen countertops
- Fiberglass running boards
- LP Quick connect
- 15,000 BTU ceiling ducted, ultr quiet roof air with heat pump

	SUNSEEKER MBS	2400B	2400T
	Wheelbase	170.3″	170.3″
	GVWR	11030	11030
,	GAWRR	7720	7720
	GAWRF	4080	4080
	UVW	9951	10101
	GCWR	15250	15250
	ССС	1079	929
	Fuel Capacity (Gal)	26.4	26.4
	Hitch Rating/Tongue Weight	4200/420	4200/420
)S	Length - Bumper To Bumper	25'-5"	25'-5"
	Exterior Height With A/C	11'-3″	11'-3″
	Exterior Width	94.5″	94.5″
	Interior Width	91″	91″
ra	Interior Height Front/Rear	81″	81″
	Fresh/Grey/Black Water (Gal)	35/32/32	35/32/32
	L.P. Capacity (Lbs.)	56	56
	Awning Length	15′-6″	15'-6"
	Water Heater (Gal)	6	6

42.3

28.7

Exterior Storage (Cu. Ft.)

2400B (Available on Sprinter 3500)

2400T (Available on Sprinter 3500)



Both MBS and Transit models are available with standard graphics and a choice of two full body paint schemes.

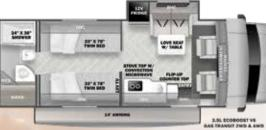
METALLIC Full body paint – MBS Shown with the Optional B+ Trekker Cap, available on all MBS Floorplans

GRAPHITE Full body paint - MBS Shown with the standard cabover bunk



Shown in Black Diamond Walnut, available in Vermont Oak.





TS2370 (Ford EcoBoost 3.5L gas engine)



STANDARD Exterior graphics – Transit



TRANSIT SERIES

The ultra-light Sunseeker TS is engineered for fuel efficiency with eco-friendly building materials

- Engineered for fuel efficiency
- Ford EcoBoost 3.5LV6 EcoBoost gas engine with Ford port fuel/direct injection (PFDI)
- 275 HP with 262 lb.-ft. of torque
- 10 Speed automatic transmission

materials

• 12V LED TV

microwave

Frameless windows

Residential style cabinetry

operates on 12V/110/LP

• 5.3 Cu. ft. Eurostyle refrigerator

• Undermount .9 cu. ft. convection

8" Touch screen Ford Sync radio

All enclosed bathrooms with

privacy door (No wet baths)

• Back-up and side view cameras

Power awning with LED light strip

Passenger swivel seat

• Class-leading, pass-through storage



Shown in Black Diamond Walnut, available in Vermont Oak.





Cold Constant	Ľ,
1	
Le Assesses	3.5L ECO

TS2380

SUNSEEKER TS TS2370 TS2380 Wheelbase 178 178 GVWR 10360 10360 GAWRR 7275 7275 GAWRF 4130 4130 UVW 8714 8145 GCWR 13500 13500 000 1646 2215 Fuel Capacity (Gal) 25 25 25'-6 Length - Bumper To Bumper 26'-1" Exterior Height With A/C 10'-5" 10'-5" Exterior Width 87″ 87″ 84″ 84″ Interior Width Interior Height Front/Rear 78″ 78″ Fresh/Grey/Black Water (Gal) 35/30/28 35/30/30 L.P. Capacity (Lbs.) 41 41 Awning Length 15′ 15′ Water Heater (Gal) 2.5 2.5 Exterior Storage (Cu. Ft.) 30.5 29

(Ford EcoBoost 3.5L gas engine)

TRANSIT TOP FEATURES Ultra-light, eco-friendly building Exterior speakers

- Interior surround sound entertainment system
- Truma Combi electric heat and high efficiency water heater
- TS2370 includes power twin beds that convert into a queen size bed
- Optional all wheel drive



STANDARD FEATURES & OPTIONS

WARRANTY	LE	CL	MBS	TS
12 Months/12,000 mile basic limited warranty	S	S	S	S
Chassis warranty (see owners manual)				
SYSTEMS	LE	CL	MBS	TS
Battery disconnect	S	S	S	S
Water heater bypass	S	S	S	S
(2) Deep cycle coach batteries	0	S	S	-
(1) Deep cycle coach battery	S	-	-	S
LED lighting	S	S	S	S
Easy Access battery in step-well	S	S	S	S
Built-in step well lock box adds security	S	S	S	-
30 Amp service with power cord	S	S	S	S
60 Amp Progressive Dynamics converter	S	S	S	S
6 Gallon DSI gas/electric water heater	S	S	S	-
30,000 BTU furnace	S	S	S	-
Truma Combi water heater/furnace	-	-	-	S
Emergency start switch	S	S	-	S
Satellite/cable connection	S	S	S	S
13,500 BTU ceiling ducted high efficiency roof air	-	-	-	S
15,000 BTU ceiling ducted, ultra quiet roof air with heat pump (N/A w/dual AC option)	S	S	S	-
4.0 KW Gas generator (Ford only)	S	S	-	-
3.6 KW LP generator (Mercedes only)	-	-	S	-
2.8 KW Gas generator (Only available on gasoline model)	-	-	-	S
EZ Ryde upgraded suspension system (Ford only)	-	S	-	-
Water filtration system	-	S	S	S
Heated, enclosed holding tanks and valves (N/A 2250SLE, 2550DSLE)	S	S	-	-
Arctic Package (12V tank heaters)	0	0	S	0
Optional dual A/C with heat pump with power shedding system (Most models)	-	0	-	-
CO, LP and smoke detector	S	S	S	S
Winegard Air 360+ digital antenna	S	S	S	S
Gateway 4G WiFi capability	-	S	S	S
Side-mounted solar prep connection (N/A with roof-mounted solar)	S	S	S	S
190 Watt roof-mounted solar powered 12V charging system (IPO side-mounted charger prep)	0	0	0	0
EXTERIOR	LE	CL	MBS	TS
2" Aluminum framed laminated sidewalls	S	S	-	-
1.5" Aluminum framed laminated sidewalls	-	-	S	S
Superlite composite substrate	S	S	S	S
Gel Coat exterior fiberglass	S	S	S	S
Block foam insulation	S	S	S	S
Power patio awning with LED light strip	S	S	S	S
Slide-out awnings	S	S	S	S
Fiberglass roof	S	S	S	S
One-piece fiberglass front cap	S	S	S	S
Roto-cast storage compartments	S	S	S	S
Driver side security light	-	S	S	-
Fiberglass running boards	-	S	S	S
Aluminum running boards	0	-	-	-
Tinted sliding windows	S	S	-	-
-				

EXTERIOR LE CL MBS TS Tinted frameless windows _ S S Heated, remote exterior mirrors _ S S -7,500 Lbs. hitch, 7-pin connector (E450) S S _ _ 5,000 Lbs. hitch, 7-pin connector (Chevy/E350) S S _ -4,200 Lbs. hitch, 7-pin connector _ S -Spare tire - | _ S S S Integrated entry step S - | S Power entry step -S _ Automatic leveling system (4-point) (N/A on Chevy) 0 0 0 _ Stabilizer jacks (2-point) _ S _ LP quick connect _ S S S Full body paint - | 0 0 0 Outside shower _ S S S Outside 12V LED TV (See floorplans) _ 0 0 _ Black tank flush S S S S CAB AREA LE CL MBS TS 9" Touch screen CarPlay/Android radio with USB and Bluetooth (MBS - 10") S S -S S Power windows and door locks S S S Keyless entry (N/A Chevy) S S S S Backup camera/side view cameras with 3-way monitor S S S S Swivel driver seat (Ford only) _ 0 -S Swivel passenger seat (Ford only) -0 -S Ultra leather driver and passenger seats (N/A Chevy) -S _ -Power heated leather swivel driver and passenger seats _ S _ KITCHEN LE CL MBS TS Recessed 3-burner range with flush glass cover S S - -Recessed 2-burner range with flush glass cover S S _ 1.3 Cu. ft. convection microwave (Transit - .9 cu. ft.) S S S S S 10.7 Cu. ft. 12V refrigerator S S _ 5.3 Cu. ft. lightweight LP/Electric 110V refrigerator _ _ S Soft touch self-closing drawer guides S S S S Cordless 12V charging plate S S S – LE CL MBS TS BATHROOM Electric roof fan S S S S Oxygen-infused shower head with flexible extension S S S S Motion sensor light -S S S Shower skylight S S S S BEDROOM LE CL MBS TS S S S S Black-out roller shades 12V Bedroom TV -S S S LIVING ROOM LE CL MBS TS Convertible dinette for additional sleeping capacity S S S – Theater seats (Standard on 2400T MBS) -0 0 _ Black out roller shades S S S S 12V LED flat panel adjustable side TV S S S S Child seat head tethers in dinette S S S _ Maxx Air multi-speed power fan with cover S S S S 12V USB charging station S S -S

O: OPTION • S: STANDARD • -: NOTAPPLICABLE



PRE-DELIVERY INSPECTION FACILITY

20,000 square feet of quality assurance. The bare essentials for a premium product. This state-of-the-art facility gives immediate daily feedback to production for quality assurance in every unit built.



www.Forest River Buy Local.com @2022 Sunseeker - a Division of Forest River, Inc. - a Berkshire Hathaway Company 12/22

consult with your Forest River dealer and confirm

the existence of any materials, design or specifications



Visit: www.forestriverinc.com/sunseeker 914 CR 1 • Elkhart, In 46514 • 574.262.2212 • 800.445.2825

Your Local Sunseeker Dealer