

# BAY STAR SPORT

2023 GAS MOTOR COACH




## ENHANCE YOUR EXPLORATIONS

The 2023 Bay Star Sport is one of the most affordable models in our lineup, and still comes loaded with the legendary Newmar quality and innovations that you expect from a Newmar. With seven floor plans, it's perfect for couples or families ready to set out on their next adventure.

## Ford<sup>®</sup> F-53 Chassis

7.3-liter V8 Engine // 350 HP // 468 lb./ft. torque Wrigley Full-Paint Masterpiece Finish<sup>™</sup> Exterior







 $\bigcirc$ 

 $\sim$ 

 $\bigcirc$ 

 $\bigcup$ 

Six-Way Power Driver's Seat Manual Footrest

## Axxera Dash Radio

Apple CarPlay Sirius® XM Ready 10″ Single Monitor

## Wireless Phone Chargers

Side-View Cameras

**USB** Outlets

Harman/JBL 180-Watt Sound System





Z

 $\left( \right)$ 

Three Décor Options: Wrigley\*, Teton, Stealth Williamsburg Sofa Samsung® LED TV Bose® Soundbar (Optional)

32" Samsung<sup>®</sup> LED TV in Front Overhead (Optional)

CABIN





B

## WiFi Ranger Everest System with Aspen Router (Optional)

Two 13.5M Penguin<sup>™</sup> Central Air Conditioners Auxiliary Heater in Rear of Coach (Optional)

Drop Down Bunk Over Cab (Optional)\*\*

Dual Pane Windows



## Williamsburg Dinette Booth

Drawers Underneath

## **Glazed Maple Cabinets** Available in Three Matte Finish Color Options Soft Close Cabinet Doors and Drawers

Three Burner Cooktop

30" Convection Stainless Steel Microwave

**Norcold<sup>®</sup> 8 Cu. Ft. Refrigerator** Four Optional Refrigerator Configurations

L-Shaped Kitchen with Countertop Extension\* Polished Solid Surface Countertop Kitchen Pantry

 $(\mathbf{T})$ 

 $\bigcirc$ 





Z

## Williamsburg Booth Dinette Sleeper

Storage Drawers Beneath

## Four Optional Dinette Configurations





13

BEDROON

Samsung<sup>®</sup> LED TV

King Bed\*

Pillow Top Mattress (Optional)

Large Shirt Wardrobe





 $\bigcirc$ 

 $\bigcirc$ 

2

## Polished Solid-Surface Countertops

**40" x 30" Rectangular Shower\* with Shower Door** 32" Radius Shower\*\*

Gas/Electric Water Heater with Electric Ignition

Linen and Vanity Cabinets

\*Shower sizes vary by floor plan \*\*Available on Floor Plan 2720





2023 // BAY STAR SPORT

00



 $(\mathbf{T})$ 

Í

## Exterior Entertainment Center (Optional)\*

Samsung<sup>®</sup> 32" LED TV AM/FM Radio Speakers in Sidewall

## SilverStar<sup>®</sup> Ultra Headlight Bulbs



Y

## Industry-Exclusive Full-Paint Masterpiece Finish<sup>™</sup> with Clearcoat Finish

Three Graphic Design and Color Options



## INTERIOR/EXTERIOR DESIGN OPTIONS



AMARETTO\*

**STEALTH INTERIOR** a. Furniture/Fabric b. Flooring c. Counter Top





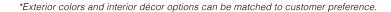




ESIGN

OPTIONS

23



\*Available in High Gloss or Suede Finish



Awning Color: Linen Tweed

#### TETON INTERIOR a. Furniture/Fabric b. Flooring c. Counter Top



#### CABINET FINISHES



\*Exterior colors and interior décor options can be matched to customer preference.

\*Available in High Gloss or Suede Finish

CALYPSO\*

(B)

\_



WRIGLEY INTERIOR a. Furniture/Fabric b. Flooring c. Counter Top






#### CABINET FINISHES







\*Exterior colors and interior décor options can be matched to customer preference.

\*Available in High Gloss or Suede Finish

# FLOOR PLANS & SPECIFICATIONS

2023 // BAY STAR SPORT

B

ВРШ

**OOR PLANS** 



Length	27′ 11″	Grey Tank	60 gal.
Width	101.5″	Sewage Tank	40 gal.
App. Overall Height	12′ 04″	Water Tank	75 gal.
Interior Width	95.5″	Propane Tank	25 gal.
Interior Height	80″	Furnace	30,000 btu





2813	Length	28′ 11″	Grey Tank	60 gal.
	Width	101.5″	Sewage Tank	40 gal.
	App. Overall Height	12′ 04″	Water Tank	75 gal.
	Interior Width	95.5″	Propane Tank	25 gal.
	Interior Height	80″	Furnace	30,000 btu

#### Length: 29' 11"



2920

)	Length	29′ 11″	Grey Tank	60 gal.		
	Width	101.5″	Sewage Tank	40 gal.		
	App. Overall Height	12' 04"	Water Tank	75 gal.		
	Interior Width	95.5″	Propane Tank	25 gal.		
	Interior Height	80″	Furnace	30,000 btu		

Length: 30' 11"	_

3014	Length	30′ 11″	Grey Tank	60 gal.
	Width	101.5″	Sewage Tank	40 gal.
	App. Overall Height	12′ 04″	Water Tank	75 gal.
	Interior Width	95.5″	Propane Tank	25 gal.
	Interior Height	80″	Furnace	35,000 btu

(B)

Length: 32' 11"



3225	Length	32′ 11″	Grey Tank	60 gal.	
	Width	101.5″	Sewage Tank	40 gal.	
	App. Overall Height	12′ 04″	Water Tank	75 gal.	
	Interior Width	95.5″	Propane Tank	25 gal.	
	Interior Height	80″	Furnace	30,000 btu	

Length: 33' 11" WARDROBE W/ SLIDING MIRROR DOORS OR OPTIONAL BUNKS 27" × 72 10101 QUEEN BED 60"×80"  $\bigcirc$ 

3315	Length	33′ 11″	Grey Tank	60 gal.
	Width	101.5″	Sewage Tank	40 gal.
	App. Overall Height	12' 04"	Water Tank	75 gal.
	Interior Width	95.5″	Propane Tank	25 gal.
	Interior Height	80″	Furnace	30,000 btu

Length: 33' 11"



3316	Length	33′ 11″	Grey Tank	60 gal.
	Width	101.5″	Sewage Tank	40 gal.
	App. Overall Height	12' 04″	Water Tank	75 gal.
	Interior Width	95.5″	Propane Tank	25 gal.
	Interior Height	80″	Furnace	30,000 btu

★ - new floor plan

28

\_

SPECS

જ

PLANS

#### QUALITY YOU CAN FEEL

Like a fine home, the 2023 Bay Star Sport is framed 16 inches on center, and is covered by a BriteTEK<sup>™</sup> roof.

FORD <sup>®</sup>										
FLOOR PLAN	ENGINE HP	AXLE RATIO	FUEL CAP.	WHEEL BASE	FRONT GAWR	REAR GAWR	GVWR	GCWR	APP. UVW	APP. NCC
2720	350	5.86	80 gal.	178	7500 lb.	13500 lb.	20500 lb.	26000 lb.	17100 lb.	3400 lb.
2813	350	5.86	80 gal.	182	7500 lb.	13500 lb.	20500 lb.	26000 lb.	17050 lb.	3450 lb.
2920	350	5.86	80 gal.	190	8000 lb.	15000 lb.	22000 lb.	26000 lb.	18100 lb.	3900 lb.
3014	350	5.86	80 gal.	200	8000 lb.	15000 lb.	22000 lb.	26000 lb.	18100 lb.	3900 lb.
3225	350	5.86	80 gal.	220	8000 lb.	15000 lb.	22000 lb.	26000 lb.	18850 lb.	3150 lb.
3315	350	5.86	80 gal.	224	8000 lb.	15000 lb.	22000 lb.	26000 lb.	19550 lb.	2450 lb.
3316	350	5.86	80 gal.	222	8000 lb.	15000 lb.	22000 lb.	26000 lb.	19600 lb.	2400 lb.

FLOOR PLANS & SPE

C S

The content in our literature depicts and describes products that are subject to change. For the most recent images and information, please visit NewmarCorp.com.

Lengths, heights, widths, and dry weights are approximate. Weight will vary based on optional equipment added to the above base weight.

GAWR: Gross Axle Weight Rating is the maximum permissible weight for an axle.

GVWR: Gross Vehicle Weight Rating is the maximum permissible weight for a fully loaded motor coach.

**GCWR:** Gross Combination Weight Rating is the value specified by the manufacturer of the vehicle as the maximum allowable loaded weight of this motor coach and any towed trailer or towed vehicle.

**UVW:** Unloaded Vehicle Weight is the weight of this motor coach as built at the factory with full fuel, engine oil, and coolants. Does not include cargo, fresh water, propane gas, or dealer-installed accessories.

**NCC:** Net Carrying Capacity is the maximum weight of all occupants, including the driver, personal belongings, food, fresh water, waste water, propane gas, tools, tongue weight of towed vehicle, dealer-installed accessories, etc., that can be carried by the motor coach.

Specifications supplied by the chassis manufacturer.

Bay Star Sport R-Values:

Roof R-Value = 19 Sidewall R-Value = 11 Floor R-Value = 16 Basement R-Value = 4

# FEATURES & OPTIONS

TIONS

S & OP

#### **EXTERIOR FEATURES**

Full-Paint Masterpiece Finish<sup>™</sup> with Clearcoat Finish

Diamond Shield Protection on Front Cap

Automatic Step for Entrance Door

Convex Exterior Mirrors with Defrost and Remote Control

Rear Hitch for Towing Car

Assist Handle at Entrance Door

#### Mud Flaps

Smart Level Hydraulic Leveling Jacks with Bluetooth Compatible Touch Pad

Undercoating

OPTIONS

Rear Ladder

Flag Pole Bracket

Exterior Entertainment Center with 32" TV and Radio

#### CONSTRUCTION FEATURES

BriteTEK<sup>™</sup> Roof with Walkable Deck

Gelcoated Fiberglass Exterior Sidewalls, Front and Rear Caps

Aluminum-Frame Sidewalls and Roof Construction, on 16" Center

5/8" Foam Insulation Laminated in Sidewalls and Ceiling

Automatic Mechanical Lock Arms on Slideout Rooms—Scissor Style

#### OPTIONS

Egress Door with Ladder System\*

#### WINDOWS, AWNINGS, & VENTS

One-Piece Tinted Windshield

Frameless Double Pane Tinted Safety-Glass Windows

Power Vent with in Kitchen and Bathroom

Skylight Above Shower

Carefree Travel'r Side Awning

Rear Window in Bedroom\*

#### **OPTIONS**

Slideout Covers, One Full, One Short

Slideout Covers, Two Short

Slideout Covers, Three Short

**Bunk Windows** 

#### CHASSIS FEATURES

 Ford® F-53 Chassis with 7.3 Ltr V-8 Engine, 20,500 lb. on 27'-28' Floor Plan

 Ford® F-53 Chassis with 7.3 Ltr V-8 Engine, 22,000 lb. on 29'-33' Floor Plan

 Cruise Control

 Tilt Steering Wheel

 Stainless Steel Wheel Simulators

 Anti-Lock Braking System

 AIR CONDITIONING & HEATING

 13.5M Brisk® Central Air Conditioner

 Dash Heater and Air Conditioner

 Propane Gas Furnace with Ducted Heat

Driver and Passenger Overhead Dash Fans

OPTIONS

15.0M Penguin<sup>™</sup> Heat Pump Air Conditioner

Two 13.5M Penguin<sup>™</sup> Heat Pump A/C, 5.5 Cummins Onan<sup>®</sup> Generator, 50 Amp Service with Energy Management System

#### ELECTRICAL FEATURES

4.0 kW Cummins Onan® Generator with Remote Switch and Automatic Changeover 30 Amp Electrical Service with Flexible Cord and Automatic Transfer Switch Two 12 Volt House Batteries Manual Battery Disconnect Switch for House Battery 12 Volt Auxiliary Receptacle on Dashboard 45 Amp Converter Dash Radio, Cameras and Monitors to Power Up from both House Batteries and Ignition **Daytime Running Lights Emergency Engine Start Switch** Multiplex Lighting Control System Multiplex Monitor System 10.1" In Center of Coach with Interior Lighting and HVAC Controls LED Interior Lights Manually Operated Hold-To-Run Slideout Switch Cable TV Connection USB Outlet at Dash for Driver Use Drain Lift Pump with 1200 Watt Inverter\*

Lights in Exterior Storage Compartments

Wireless Phone Charger for Driver

LED Lighting on Awning

ES & OPTIONS

٢

Π

Ē

J

#### OPTIONS

1200 Watt Inverter Ran to TV's\*

1200 Watt Pure Sine Inverter for Bedbase, Nightstand and Overhead Cabinet Recepticals 2000 Watt Pure Sine with CPAP Prep, Six 6-Volt Batteries

#### PLUMBING & BATH FEATURES

Demand Water System

- Sewage Holding-Tank Rinse
- Water Heater Bypass System
- Dometic<sup>®</sup> 310 China Bowl Stool
- ABS Shower Surround with Shower Door
- Systems Monitor Panel
  - Exterior Shower Located on Off Door Side

#### **INTERIOR FEATURES**

Vinyl Covered Ceiling Panels

- Pleated Window Shades Decorative Wall Art
- Mini Blinds in Kitchen and Bathroom Windows
  - Vinyl Tile Flooring Throughout
  - Carpeting on all Slideout Floors
  - Interior Assist Handle at Main Entrance Door

Bedspread with Picture Frame Accent and Accent Pillow

Inlayed Six Panel Design Interior Passenger Doors

Auto Motion Power Shade at Windshield and Manual Shades at Driver and Passenger Side Windows

Dash Panel Color Coordinated ABS

Integrated Window Blind System on Entry Door

#### **CABINETS & FURNITURE**

Calypso Glazed Maple Mitered Flat Designer Cabinet Doors-Matte Finish

Concealed Hinges on Cabinet Doors

Drawers Underneath Booth Dinette Seats

Drawers with Full Extension Ball Bearing Guides

Polished Solid Surface Countertop in Kitchen with Undermounted Stainless Steel Sink and Sink Covers
Solid Surface Countertops in Bathroom and Bedroom
Williamsburg Sofa and Front Seats
Passenger Seat with Manual Foot Rest
Passenger Seat Work Station
Lifts on Bed Top
Smooth Top Mattress
Mesh Cell Phone Holder at Each Bunk Bed*
Soft-Close Cabinet Drawers
OPTIONS
Amaretto Glazed Maple Mitered Flat Designer Cabinets—Matte Finish
Arctic "B" Glazed Maple Mitered Flat Designer Cabinets—Matte Finish
Drop Down Bunk Bed Over Driver and Passenger Seats, Extends to Windshield with Bunk Ladder
Plush Pillow Top Mattress*
Folding Cockpit Table

Six-Way Power Driver Seat

King Bed\*

Euro Booth Dinette with One Table Leaf

- Bunk Beds to Replace Wardrobe
- Visionary Trifold Sofa 75" with Memory Foam Mattress

#### **APPLIANCES & ACCESSORIES**

Three Burner Range with Oven

Range Hood with Light and Fan

Microwave

Norcold<sup>®</sup> 8 Cf. Refrigerator

Raised Panel Refer Door Insert

6 Gal. Gas/Electric Water Heater with Electric Ignition

#### OPTIONS

Norcold<sup>®</sup> 10 Cf. Refrigerator with Icemaker

Norcold® 12 Cf. 4-Door Refrigerator with Icemaker (Removes Pantry)

Icemaker Added to Standard Norcold® Refrigerator

RES & OPTIONS

ATU

Ш

#### AUDIO, VIDEO & ACCESSORIES

Samsung® LED TV in Living Area (TV Sizes Vary Per Floor Plan)

32" LED TV in Bedroom

Dash Radio with Harman/JBL 180 Watt Sound System

Rearview Colored Monitor System with Audio

Side-View Cameras Displayed onto Rear View Monitor Screen

High Definition Component Wiring

Winegard Digital Crank Up TV Antenna

TV Jack and 110 Volt Recept in Door Side Exterior Storage Compartment

Satellite Dish Prep on Roof

10 Bc Fire Extinguisher, Smoke Detector, Propane and Carbon Monoxide Detector

OPTIONS

Dash Radio with 10" Monitor-No Navigation System

Sirius® XM Radio Capability with Antenna (Does Not Include Monthly Subscription)

WiFi Ranger Denali/Spruce LTE

WiFi System Everest with Aspen Interior Router

Winegard Rayzar Automatic Digital TV Antenna

Exterior Entertainment Center in Sidewall with Samsung® 32" LED TV, AM/FM Radio and Speakers

TH.

Ē

Ľ

Л

т С

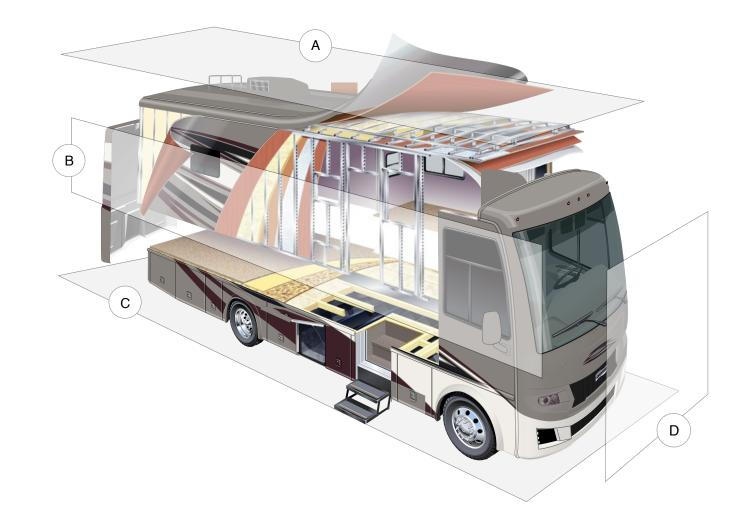
20

OP

Ξ

0 Z

S



#### A. ROOF

BriteTEK™ Roof with Walkable Deck Batten Insulation A/C Ducting 16″ on Center Aluminum Rafter Framing Kraft Paper Vapor Barrier 5/8″ Bead Foam 3/16″ Panel Padded Vinyl Overlay

#### **B. SIDEWALL**

Interior Wall Panel 5/8″ Bead Foam Kraft Paper Vapor Barrier Batten Insulation Composite One-Piece Gelcoat Exterior Sidewall Aluminum Framing


#### C. FLOOR

Carpet/Tile Carpet Padding 5/8" Floor Decking Batten Insulation 16" on Center Wood Framing Polyethylene Moisture Barrier

#### D. EXTERIOR

- 13.5M Brisk® Central Air Conditioner
- One-Piece Bonded Windshield
- Coated Aluminum Wheels
- Frameless, Double-Pane, Tinted Safety Glass Windows
- Top-Hinge Baggage Doors

B



## THE NEWMAR CUSTOMER EXPERIENCE

The Newmar difference goes beyond our industry-leading motor coaches to provide you with an unrivaled ownership experience.



## QUALITY FROM THE START

Every Newmar is crafted one at a time by folks who have spent an average of eight years building them. And each coach we assemble must undergo more than 1,000 tests and checks before ever leaving our factory.



## CAREFULLY SELECTED DEALERS

We view our dealership network in terms of quality, not quantity. Each of our dealers acts as a partner in our shared mission to exceed your highest of expectations, for an ownership experience that's second to none from day one.



## EVERYTHING IN ONE PLACE

As a Newmar owner, you'll find resources specific to your coach through Newgle, an easy-to-use knowledge base that houses everything from user guides to technical support documents.



## FRIENDS FOR LIFE

Meet fellow owners through the Newmar Kountry Klub, a top social club for RV travelers that hosts rallies and other special events throughout the U.S. and Canada.



## SEAMLESS SERVICE

When you join the Newmar family, we pair you with a dedicated service specialist with expert knowledge of your exact coach. Our service specialists guarantee dealer warranty authorizations within four business hours and ship all in-stock parts the same day, free of charge.

/							
_			ç	2	5		
		:	:	:	:	:	
:	;	;	;	;	•	•	
•	2				2	s	

### **ROCK-SOLID PROTECTION**

All models include a one-year/unlimited mileage limited warranty and a five-year, non-transferable structural warranty that covers your coach's superstructure in the event it fails to perform. Ask your Newmar dealer for more details.

## OUR PARTNERS

Newmar Quality Begins with the Company We Keep

You deserve class-leading performance from names you can trust. That's why we only work with suppliers dedicated to providing our customers with unrivaled quality, comfort, and support.

#### BASF 🗆 = BASE

We create chemistry

The Coatings division of BASF is a global expert in the development and production of innovative and sustainable OEM and refinish coatings that deliver solutions beyond your imagination.



## INDUSTRIAL FINISHES

Industrial Finishes has supported RV manufacturers for over four decades. The Industrial Finishes paint process delivers uncompromising quality, providing your coach with a true "Masterpiece" finish.



## **CUSTOM CHASSIS**

FREIGHTLINER

Driven By You

Freightliner® Custom Chassis Corp. (FCCC) is renowned for delivering the industry's best ownership experience through exceptional 24/7 factory-direct support, exceptional ride and handling, and developing high-performance innovations such as DRIVETECH. It's the only RV driving system that prioritizes safety and automotive luxury by putting every command at your fingertips.

## RIVERPARK RIVERPARK

At RiverPark, we proudly represent the leading brands in consumer electronics-brands you know and trust to provide exceptional guality and innovative technology. Newmar features Samsung's incredible 4K TVs, Xite Infotainment systems featuring Nav-N-Go Navigation, Bose® soundbars, and JBL and Infinity premium audio. Step into a 2023 Newmar and experience dazzling audio and video performance throughout the coach.



## SPARTAN MOTORS

Spartan® Motors is an American company with over 30 years of experience designing and manufacturing the premier motorhome chassis, which provides superior performance, exceptional safety ratings, and industry-leading technology.



#### WHEN YOU KNOW THE DIFFERENCE<sup>SM</sup>

Newmar Corporation 1 355 N Delaware S 1 PO Box 30 1 Nappanee, IN 1 46550-0030 1 Phone: 574-773-7791 1 Fax: 574-773-2895 1 www.newmarcorp.com