JAYCO 1995 FOLD-DOWNS

6

Jayco ...

MITA

Jayco

D Jayed

WELCOME HOME



Eagle 12 KB with Optional Bike Rack — Towed by Jayco Van Conversion (Chevy Astro)

Eagle Series[™] Fold-downs Stretch Your Dollars — and Your Camping Fun!

What a *pleasure*! — a camping trailer that's not only one of the most economical around, but comes loaded with great standards, too: • Jayco's famous, patented^{*}, superbly engineered roof-lifter system: lets you set up or strike camp quickly and easily — so you can spend more time enjoying the life you love; comes with our own lifetime limited warranty^{**}

• A big, roomy, family-sized dinette

- Reversible, vinyl-backed dinette
- cushions make clean-up a cinch

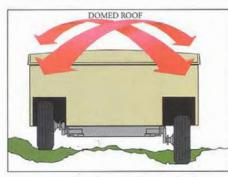
 A carry-out stove that lets you cook where it's most convenient indoors or out

• A dinette table that can also be used indoors or out

• A galley that stows away above the dinette, not in the aisle — lets you use the aisle space for extra storage when you're underway

• A large, built-in ice box (see photo on page 4)

Positive-lock catches on all doors



Independent Torsion-axle Suspension keeps travel smooth, even over rough, bumpy roads

and drawers — to keep them securely shut while you're traveling • A cut-off light switch automatically turns all interior lights off when the roof is closed down • An entrance door that can be opened even when the roof is down • Tinted privacy windows — also help keep interior temperatures down; save fabrics from UV damage • Window drapes for privacy and climate control

• Attractive valances running all around the interior

• 4"-thick bunk mattresses — for total comfort

• Strong, weather-sealed plywood for the floor and end bunks

An incredibly strong and durable laminated outer skin of aluminum
A one-piece tent: no sections means no zippers, no hassles, no access for insects

• A patio light

- An outside 110-volt receptacle
- A 25-foot power cord
- Self-storing stabilizer jacks
- A welded safety bumper

• Eleven clearance lights including lights on the sides — for added safety

• C-range tires — heavier-duty for greater load capacity

• Jayco's careful construction blending Old World craftsmanship with modern manufacturing techniques; the same construction features found in our Jay Series fold-downs



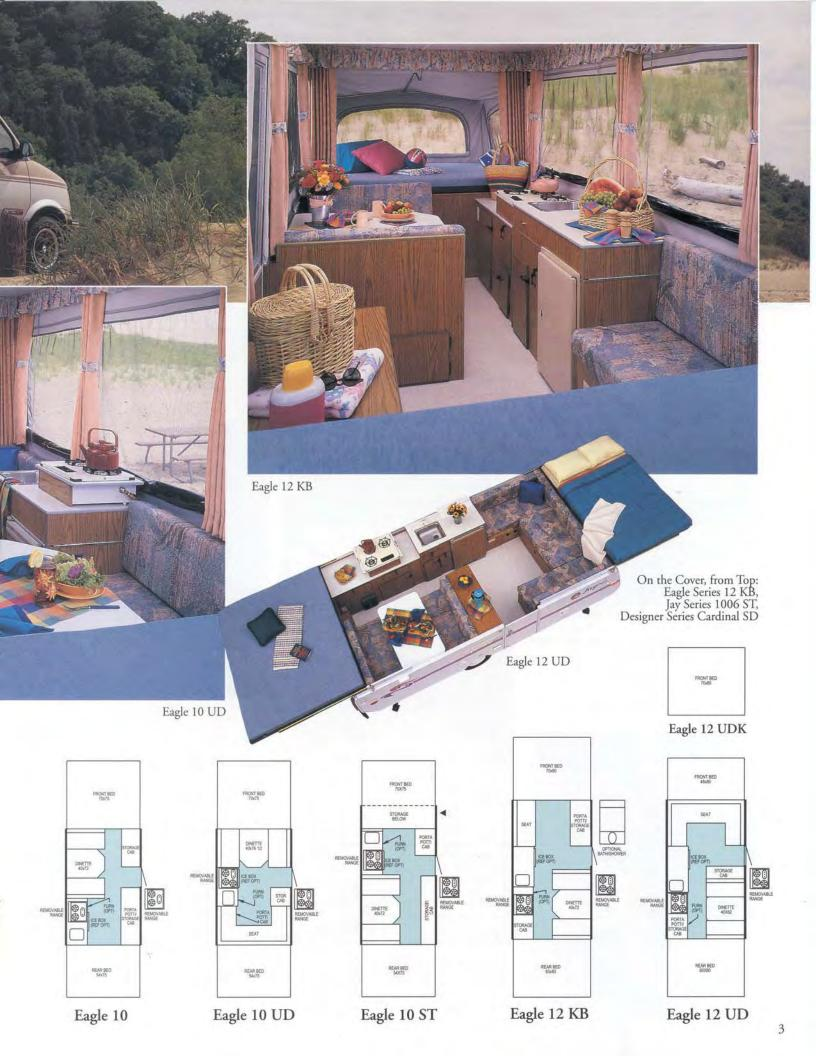
FLOOR PLANS

KB or K = King Bed SD = Side Dinette ▲ = Outside Storage Compartment



Eagle 8

Eagle 8 SD





Jay Series 1207

JAY SERIES[™] FOLD-DOWNS ENLARGE YOUR WORLD ... AND YOUR CAMPING ENJOYMENT!

Here's the answer for those who want even *more* of a taste of home when they travel! Jay Series folddowns give you all of what the Eagle Series does — *plus* these fantastic features:

- A 3-burner range
- Rich brass-colored cabinet hardware
- · Framed oak cabinet doors
- A clothes-hanging bar that holds lots of clothes
- An optional wardrobe and overhead cabinet available for most models
- An optional shower in some models (see back cover)
- · A king bed in five models
- Attractive bed skirts
- End-bunk privacy curtains



- A 14" x 14" roof vent inside will accept an air conditioner
- Radiused sidewall skirting
- A lockable outside storage compartment
- An optional outside shower
- A standard spare-tire mount • Hydraulic surge brakes standard on 12' and 14'
- models
- Four stabilizing jacks



Large-capacity, Built-in Ice Box is fully insulated, self-draining; has side-opening door & convenient shelving

All Jayco fold-downs come with Jayco's own, patented* roof-lifter system, which is fully enclosed above the floor for protection from stones, dirt, tar, and the elements: *I*. No holes in floor for cable access, so bugs and rodents can't get in either *2*. Smoothoperating crank lets you raise roof effortlessly *3*. Automatic brake on winch helps prevent free-fall *4*. Strong, flexible push rods push up lifter posts to raise roof.

NEW! An Optional Power-driven Roof-lifter System (Patent Pending) for All Jayco Fold-downs: Innovative electronic engineering ensures even smoother, easier operation and reliable performance under tough conditions!

*U.S. Patent No. 3,495,866




FLOOR PLANS

- KB =King Bed ST = Front Storage Trunk
- = Outside Storage Compartment



Jay 1006





Jay Series 1006 ST



Jay Series 1207



Huge, 20-cubic-foot Front Storage Compartment in all ST models



Front and Rear End Caps are made of goodlooking, hard-wearing, dent-resistant ABS; Roof Lifter-system Crank is positioned at a comfortable height













Designer Series Cardinal SD

Designer Series[™] Fold-downs Take Your Camping Experience To New Heights!

With *this* fold-down, the notion of "a home away from home" takes on a whole new meaning. The Designer Series is a true "luxury" camper. It offers everything the Eagle Series and Jay Series do then it adds these features ... to give you the ultimate camping experience:

• Rich-looking cabinetry with radius corners

 Raised panels of elegant, hardwearing solid oak on cabinet doors and drawers

• Deluxe interior decor fabrics, carefully selected for durability as well as eye appeal

• A vanity for more convenient campsite grooming

• A wardrobe that lets clothes hang full-length

- A built-in spice rack
- A porcelain sink
- A towel bar
- Fashionable tie-backs for the draperies



ABS Front Cap has Storage Compartment above body-integrated Bottle Cover

• Additional Dacron® padding in the cushions

- An adjustable mirror on the
- entrance door
- A built-in entrance step
- A built-in magazine rack
- Sleek, smooth fiberglass exterior walls, vacuum-bond laminated for extra strength and durability

• Unique automotive exterior styling: includes a molded ABS rear bumper, automotive tail lights and ground effects, and painted trim that perfectly complements the overall exterior look

• A fully laminated, aerodynamic roof with ABS end caps

• Strong aluminum extrusions powder-coated for extra durability and good looks

• A 17-gallon water tank mounted underfloor and centered in the unit — frees up

cabinet space and does not affect hitch weight • Tandem axles on Cardinal model

— unique to Jayco — for extrasmooth towing and greater cargo capacity

· Chrome-

centered hubcaps • Backup lights for added safety and convenience

• A 20-amp electrical system



Convenient Overhead Cabinet for extra storage space



Entrance Step built into Stepwell



ABS Rear Cap has Full-width Storage Compartment with Spare Wheel



ELLI-



Designer Series Cardinal SD

. . .



King 6 SD

FRONT BED 48x80

V

BATH/ SHOWER

0

VANIT PORTA POTTI CAB

DINETTE 40x72

REAR BED 60x80

WARD

SEAT

ICE BOX

ORA CAB

REMOVABLE



Bathroom features shower, hot & cold faucets, dressing-area curtains, cassette porta-potti, holding tank, water heater, demand water pump, and 20amp converter



3-way (110-volt, 12-volt, LPgas) Refrigerator (standard in Cardinal SD) or 1.7 cu. ft. 110volt electric Refrigerator



Innovative, new Power-driven Roof-lifter System has convenient Push-button control (Patent Pending)

LIFETIME LIMITED WARRANTY

LIFETIME LIMITED WARRAN IY Jayco, Inc., warrants to the original purchaser of every Jayao fold-down camping trailer that the lifter system, steel frame. floor, and roof are free from substantial defects in materials and workmanship for the lifetime of the fold-down camping trailer. There are certain exclusions to this lifetime limited warranty, details of which are available at your Jayco dealership.

available at your Jayco dealership. LIMITED WARRANTY ON TENT AND OTHER COMPONENTS Jayco, Inc., watrants to the original purchaser of every Jayco fold-down camping trailer that the tent material is free from functional defects in materials and workmanship for three (3) years from the date of purchase: parts, labor, and freight covered the first year; parts and freight only the second year; parts only at 50% of retail price the third year. Other components are watranted for trevley (12) months for parts and labor from the date of purchase. There are certain exclusions to this limited warranty, details of which are available at your Jayco dealership. Separate manufacturers' warranties cover various components used in Jayco products. PLEASE NOTE

PLEASE NOTE

PLEASE NOTE All information in this brochure is the latest available at the time of publication approval. Jayco reserves the right to make changes and to discontinue models without notice or obligation. Pictures in this brochure may show optional equipment. W/s built for sale in Canada may differ to conform to Canadian codes.



Boat Rack holds boats of up to 200 pounds

OPTIONS



Bike Rack is designed to hold either one or two bicycles



Canopy with Screen Room providés extra living space; lets fresh air in; keeps bugs out

All the features you need for comfortable, home-like living come standard in Jayco fold-downs. But we realize that everyone has his or her own special wants. That's why we offer the fine options you see here ... plus a number of others you definitely should ask your dealer about. Every option is designed to make vacation camping extra fun, extra carefree!

SPECIFICATIONS

| | MODELS | Travel lenort. | Campsite L | Approximate travel | Approximate campsire | Exterior | Approximate dry un | Approximate dry avi. | Approximate dry his | Gross Vehicle Weight | 5 |
|---------|-----------------|----------------|------------|--------------------|----------------------|----------|--------------------|----------------------|---------------------|----------------------|---|
| DES | King 6 SD | 17'5" | 22'2" | 57-3/4:" | 99-3/4" | 85" | 1915 | 1715 | 200 | 2765 | |
| | Cardinal SD | 19'5" | 24'2" | 57-3/4" | 99-3/4" | 85" | 2405 | 2170 | 235 | 3330 | |
| JAY | 1006 | 14'8" | 21'6" | 52-1/2" | 100-1/2" | 81" | 1370 | 1210 | 160 | 2210 | |
| | 1006 ST | 16'10" | 21'6" | 53" | 101" | 81" | 1515 | 1405 | 110 | 2255 | |
| | 1007 | 14'8" | 21'6" | 52-1/2" | 100-1/2" | 81" | 1410* | 1210* | 200* | 2210 | |
| | 1206 | 16'10" | 22'2" | 56-3/4" | 98-3/4" | 85" | 1685 | 1490 | 195 | 2460 | |
| | 1206 KB | 16'10" | 24' | 56-3/4" | 98-3/4" | 85" | 1685 | 1475 | 210 | 2460 | |
| | 1207 | 16'10" | 22'2" | 56-3/4" | 98-3/4" | 85" | 1745 | 1535 | 210 | 2460 | |
| | 1207 KB | 16'10" | 24' | 56-3/4" | 98-3/4" | 85" | 1745 | 1535 | 210 | 2460 | |
| | 1406 | 18'10" | 23'8" | 56-3/4" | 98-3/4" | 85" | 1985 | 1770 | 215 | 3330 | |
| EAGLE | 8 | 12'8" | 17'4" | 48-1/4" | 96-1/4" | 81" | 1090 | 955 | 135 | 1940 | |
| | 8 SD | 12'8" | 17'4" | 48-1/4" | 96-1/4" | 81" | 1110 | 965 | 145 | 1940 | |
| | 10 | 14'8" | 21'6" | 50-1/4" | 98-1/4" | 81" | 1325 | 1160 | 165 | 2210 | |
| | 10 UD | 14'8" | 21'6" | 50-1/4" | 98-1/4" | 81" | 1365 | 1180 | 185 | 2210 | |
| | 10 ST | 16'10" | 21'6" | 50" | 98" | 81" | 1470 | 1360 | 110 | 2255 | |
| | 12 KB | 16'10" | 24' | 55" | 97" | 85" | 1680 | 1480 | 200 | 2460 | |
| | 12 UDK | 16'10" | 24' | 55" | 97" | 85" | 1705 | 1515 | 190 | 2460 | |
| | 12 UD | 16'10" | 22'2" | 55" | 97" | 85" | 1705 | 1515 | 190 | 2460 | |
| * Ferie | mated weights h | ased on | anginee | ring data | | | | | | | |

*Estimated weights based on engineering data

For Further Information and Prices, See:

Welcome Home



```
12-16127
```

Litho in U.S.A